
# BELLA VISTA

ANPLighting





### Bella Vista

#### **LED Solutions**

Choose from performance TIR optics or low-glare, edge-lit comfort LED panels to satisfy the needs of your project.

- ANP's propreitary Edge-Lit Comfort Solution reduces glare while maintaining performance. Choice of Type II, III, IV or V optics. (up to 13,904 lumens)
- ANP's TIR, Ceramic-Cooled Platform engines optimize performance where Type II, III, IV or V optics are required. (up to 18,172 lumens)

#### Shade Styles

ANP Lighting's Bella Vista Series is the most expansive and versatile series of luminaires of its type in the lighting industry. Each of the three style shades are available in three diameters and five styles.

- Angle, Bell or Flare style shades
- 20, 24, and 30 inch diameters
- The top housing can be solid or provided with slots, windows, acrylic louvers or two styles of metal louvers

A wide variety of post arms and wall mounts allow the designer to find the right look for any project.



Angle (BVA)



Bell (BVB)



Flare (BVF)



## Bella Vista Angle



BVA2001 20" | 24" | 30" diameter











BVA2002

BVA2004

BVA2006

BVA2007

BVA2009



### Bella Vista Bell



BVB2001 20" | 24" | 30" diameter











BVB2002

BVB2004

BVB2006

BVB2007

BVB2009



### Bella Vista Flare



BVF2001 20" | 24" | 30" diameter











BVF2002

BVF2004

BVF2006

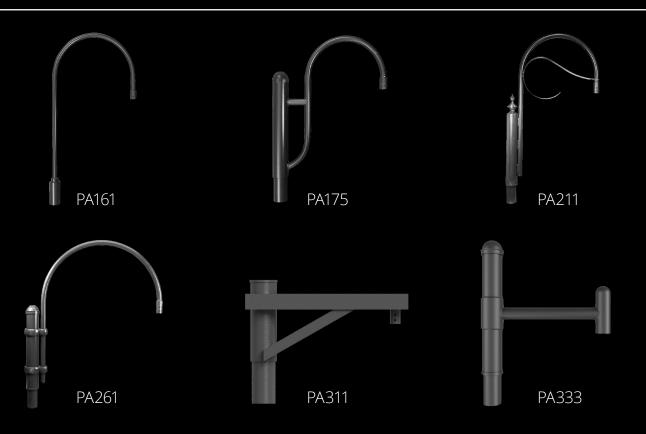
BVF2007

BVF2009

### Popular Mounting Options

ANP Lighting offers a wide variety of post arms and wall mounts. See <u>ANPlighting.com</u> to browse the entire product offering.

#### Post Arms



#### Wall Mounts



### Comfort & Performance

ANP's proprietary Edge-lit LED Light Guide is available in ANP Lighting's Bella Vista series. Edge-lit technology significantly reduces glare and eliminates pixelation of the LED source. Uniform illumination and superior optical control, along with a wide selection lumen packages, light distribution types and color temperatures take visual comfort & performance to the next level.

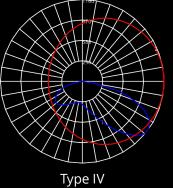
IP66 LIGHT ENGINE CONSTRUCTION

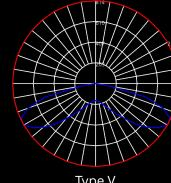
PIXELATION OF LED SOURCE

20KA SURGE PROTECTION STANDARD 0-10V

DIMMING 0-10V (DOWN TO 10%)

Type III





Available distribution patterns Type II, III, IV and V


- 2700K, 3000K, 3500K and 4000K
- 3-Step binning
- > 80 CRI
- UL listed

Up to 9,986 delivered lumens Up to 126 lumens per Watt

30W | 39W

50W | 65W | 80W

8.5"



12"

80W 70W 105W 90W

Up to 13,904 delivered lumens Up to 133 lumens per Watt

#### High Lumen Package Delivers Superior Efficiency

Featuring ceramic heat sink technology and individual LED optical control with high-performance TIR Optics, the ANP Ceramic Platform engine offers superior performance and efficiency. A wide selection of lumen packages, color temperatures and light distribution types are available. LED upgrade kits are also available for most types of luminaires.

IP66
LIGHT ENGINE CONSTRUCTION


20KA
SURGE PROTECTION
STANDARD

O-10V
DIMMING
0-10V
(DOWN TO 10%)



- Available distribution patterns Type II, III, IV and V
- 2700K, 3000K, 3500K and 4000K
- > 80 CRI
- ETL listed

ANP's TIR Performance
Platform is also available in a
590nm True Amber solution
that will meet most fish and
wildlife specifications.
Efficacy is in the 37 lm/W
range, and all of our IES
distributions are available.




30 Watt

Up to 4,796 lumens Up to 160 lumens per Watt



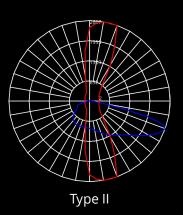
39 Watt

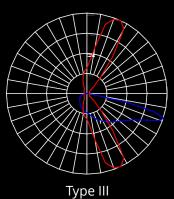
Up to 5,862 lumens Up to 150 lumens per Watt

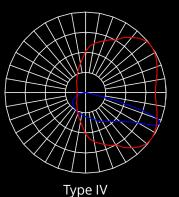


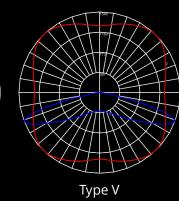
46 Watt


Up to 7,354 lumens Up to 160 lumens per Watt













78 Watt

Up to 12,022 lumens Up to 154 lumens per Watt



90 Watt

Up to 14,388 lumens Up to 160 lumens per Watt



120 Watt

Up to 18,172 lumens Up to 151 lumens per Watt



### Mini Bella Vista

#### LED Solutions

Choose from Edge-Lit LED Comfort Solution or the economy ANP Module with COB to satisfy the needs of your project.

- Edge-Lit LED is a low-glare solution and is available with Type II, III, IV or V optics (up to 9,986 lumens)
- ANP Modules with a COB LED offer an economical solution with Type V round optics

Angle (MBVA)



Bell (MBVB)

#### Shade Styles

The Mini Bella Vista perfectly complements our larger Bella Vistas for use in wall mount or post top applications where low mounting heights occur.

- Angle, Bell or Flare style shades
- 12, 14 and 16 inch diameters




Flare (MBVF)

#### ANP Module COB LED Solutions

ANP Modules are powered by a Citizen™ COB LED and are available in the Mini Bella Vista. This economical LED solution is available in lumen packages of 1000 lumens to 4000 lumens. The high color-rendering index equals or exceeds that of typical outdoor LED sources.

- Type V distribution
- 2700K, 3000K, 3500K, 4000K
- 0-10V, TRIAC or ELV dimming to 1%
- IP66
- >90 CRI







10-Watt

1,000 lumens 100 lumens per watt 20-Watt

2,000 lumens 100 lumens per watt 30-Watt

3,000 lumens 100 lumens per watt 40-Watt

4,000 lumens 100 lumens per watt

#### Popular Mini Bella Vista Mounting Options

ANP Lighting offers a wide variety of arms and wall mounts. See <u>ANPlighting.com</u> to browse the entire product offering.

#### Arms



#### Wall Mounts



Since 1985, ANP Lighting has been inspiring and empowering innovative lighting solutions.

Today, ANP Lighting is a leading manufacturer of energy efficient architectural lighting solutions for corporate/office, municipal, education, sports and entertainment, hospitality, and retail applications. We expertly configure and manufacture interior, exterior, site, pedestrian, and roadway lighting that aligns with aesthetic vision and beautifully illuminates design details.

Our extensive line of lighting products and collections is complemented by a wide array of mounting, size, and color options – one of the largest selections in the industry. Our in-house lighting experts can help architects, designers, and specifiers develop lighting solutions with the high quality, craftsmanship, and value only products made in the U.S.A. can deliver.

#### **Finishes**

Visit ANPlighting.com/resources/color-finishes for more details. Custom finishes available.



TEXTURED DESER T
GRAWS, COME
OIL RUBBED BRONZE
CARBON GRAPHITE

Marine grade finishes are available. Colors shown may differ slightly from painted color.







